CHUCK REYNOLDS 620 EMERALD HARBOR DR. LONGBOAT KEY, FL 34228 513-295-8819

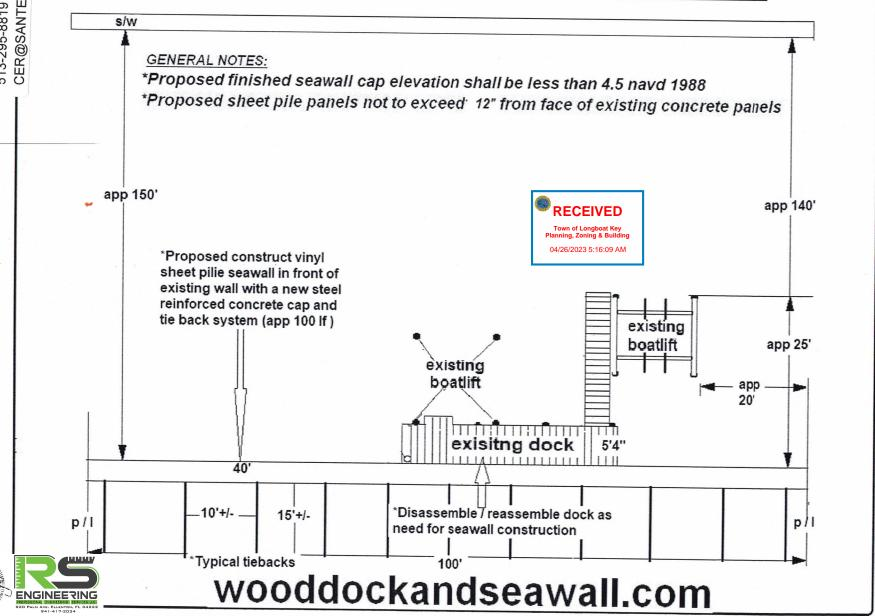
WOOD DOCK AND SEAWALL

ADDRESS 12044 CORTEZ RD W CORTEZ, FL 34215 / MAILING ADDRESS P/O BOX 489 CORTEZ FL 34215

Bradenton #941-792-5322 / Sarasota #941-952-0200

E mail: wooddockandseawall@msn.com

Site Plan for Seawall Construction



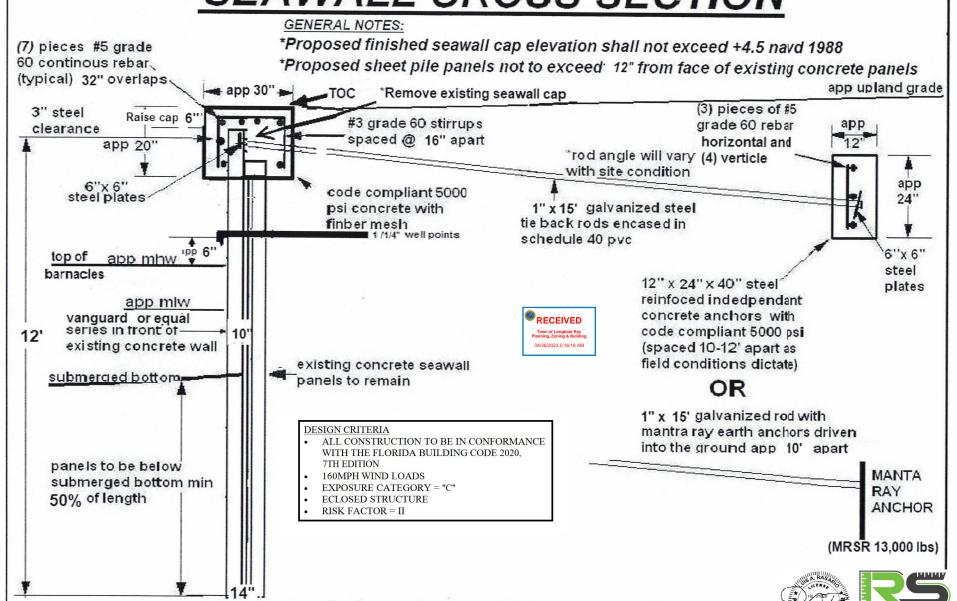
CHUCK REYNOLDS 620 EMERALD HARBOR DR. LONGBOAT KEY, FL 34228 513-295-8819 CER@SANTEN-HUGHES.COM

WOOD DOCK AND SEAWALL

DDRESS 12044 CORTEZ RD W CORTEZ. FL 34215 / MAILING ADDRESS P/O BOX 489 CORTEZ FL 34215 Bradenton #941-792-5322 / Sarasota #941-952-0200 E mail: wooddockandseawall@msn.com


SEAWALL CROSS SECTION





wooddockandseawall.com





| SHAPE | Z | STIFFNESS LB-IN2/FT | 33.41 |
|-------------------------------|-------|-------------------------------|--------------------------|
| THICKNESS (IN) | 0.330 | ALLOWABLE MOMENT (M)FT-LB/FT | 5,292 |
| WIDTH (IN) | 18. | MODULUS OF ELASTICITY (E) PSI | 380,000 |
| DEPTH (IN) | 9.00 | ULTIMATE TENSILE STRESS PSI | 6,500 |
| SECTION MODULUS (Z) IN 3/FT | 19.54 | CREEP LIMITED STRESS PSI | 3,200 |
| MOMENT OF INERTIA (I) In 4/ft | 87.93 | COLOR | SLATE GREY OR CUSTOMIZED |